
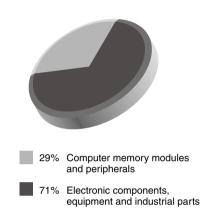
MOBICON GROUP LIMITED

INTERIM REPORT 2002/2003

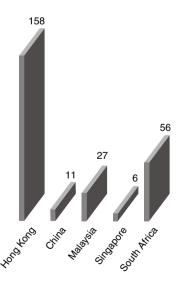


FINANCIAL SUMMARY

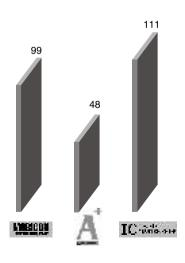
Turnover Analysis by Product Category



Distribution of workforce by geographical location



Distribution of workforce by line of business



INTERIM RESULTS

The Board of Directors (the "Directors") of Mobicon Group Limited (the "Company") are pleased to announce the unaudited condensed consolidated accounts of the Company and its subsidiaries (the "Group") as at and for the six months ended 30 September 2002 together with comparative figures as follows:

(Unaudited)

CONDENSED CONSOLIDATED PROFIT AND LOSS ACCOUNT

FOR THE SIX MONTH ENDED 30 SEPTEMBER 2002 (UNAUDITED)

		Six m	onths ended September
	Note	2002 HK\$'000	2001 HK\$'000
Turnover Cost of sales	2	320,972 (278,024)	145,048 (120,326)
Gross profit Other revenue Distribution and selling expenses General and administrative expenses		42,948 253 (1,719) (26,715)	24,722 - (910) (18,211)
Operating profit Interest expense Interest income Share of loss of an associate	2&3	14,767 (63) 47 (139)	5,601 - 682 -
Profit before taxation Taxation	4	14,612 (2,883)	6,283 (1,137)
Profit after taxation but before minority interests Minority interests		11,729 (758)	5,146 1
Profit attributable to shareholders		10,971	5,147
Interim dividend	5	4,000	5,000
Earnings per share - Basic	6	HK 5.5 cents	HK 2.7 cents

CONDENSED CONSOLIDATED BALANCE SHEET AS AT 30 SEPTEMBER 2002

AS AT 30 SEPTEMBER 2002	Note	(Unaudited) As at 30 September 2002 HK\$'000	(Audited) As at 31 March 2002 HK\$'000
Non-current assets Fixed assets Investment in an associate	7	3,267	2,958 139
Current assets Inventories Accounts receivable Prepayment, deposits and other receivables Due from an associate Cash and bank deposits	8	3,267 89,575 81,146 3,005 460 8,246	3,097 70,008 36,287 3,457 26,675
Current liabilities Accounts payable Accruals and other payables Due to an associate Short-term bank loans, secured Taxation payable	9	(46,016) (7,969) (14,000) (1,851)	(25,858) (9,482) (51)
Total current liabilities		(69,836)	(35,391)
Net current assets		112,596	101,036
Total assets less current liabilities		115,863	104,133
Financed by:			
Share capital	10	20,000	20,000
Reserves		17,504	17,506
Retained profit		72,670	65,699
Proposed dividend	5	4,000	
Shareholders' funds		114,174	103,205
Minority interests		1,581	820
Non-current liability Deferred taxation		108	108
		115,863	104,133

CONDENSED CONSOLIDATED STATEMENT OF CHANGES IN EQUITY

FOR THE SIX MONTH ENDED 30 SEPTEMBER 2002 (UNAUDITED)

	Share capital HK\$'000	Share premium HK\$'000	Capital reserve HK\$'000	(Unudited) Translation reserve HK\$'000	Proposed dividend HK\$'000	Retained profit HK\$'000	Total HK\$'000
As at 1 April 2002	20,000	16,706	800	-	-	65,699	103,205
Profit for the period	-	-	-	-	-	10,971	10,971
Proposed dividend	-	-	-	_	4,000	(4,000)	-
Effect of foreign							
exchange rate changes				(2)			(2)
As at 30 September 2002	20,000	16,706	800	(2)	4,000	72,670	114,174
As at 1 April 2001	_	_	-	_	_	66,296	66,296
Issue of share arising							
from the reoganisation	200	-	-	-	-	-	200
Issue of shares through public offering and							
private placement	5,000	-	-	-	-	-	5,000
Premium on issue of		45.000					45 000
ordinary shares	-	45,000	-	_	-	-	45,000
Share issuance expense Capitalisation of share	_	(13,494)	_	-	-	-	(13,494)
premium	14,800	(14,800)	_	_	_	_	_
Effect of reorganization	,	-	800	_	_	_	800
Profit for the period	_	_	-	_	_	5,147	5,147
Proposed dividend	-	-	-	-	5,000	(5,000)	´ -
As at 30 September 2001	20,000	16,706	800		5,000	66,443	108,949

CONDENSED CONSOLIDATED CASH FLOW STATEMENT

FOR THE SIX MONTH ENDED 30 SEPTEMBER 2002 (UNAUDITED)

	(Unaudited) Six months ended 30 September	
	2002 HK\$'000	2001 HK\$'000
Net cash outflow from operating activities	(30,889)	(23,963)
Net cash used in investing activities	(1,356)	(935)
Net cash from financing activities	(133)	11,292
Decrease in cash and bank deposits	(32,378)	(13,606)
Cash and cash equivalents, beginning of period	26,675	45,874
Effect of foreign exchange rate changes	(51)	
Cash and cash equivalents, end of period	(5,754)	32,268
Analysis of the balances of cash and cash equivalents Cash and bank deposits Short-term bank loans	8,246 (14,000)	32,268
	(5,754)	32,268

NOTES:

Basis of presentation

These unaudited condensed consolidated accounts are prepared in accordance with Hong Kong Statement of Standard Accounting Practice ("SSAP") 25, Interim Financial Reporting, issued by the Hong Kong Society of Accountants.

The accounting policies and methods of computation used in the preparation of these unaudited condensed consolidated accounts are consistent with those used in the annual financial statements for the year ended 31 March 2002, except as described below.

Effective 1 April 2002, the Group has adopted, for the first time, the following SSAPs issued by the Hong Kong Society of Accountants:

SSAP 1 (revised): Presentation of financial statements

SSAP 11 (revised): Foreign currency translation SSAP 15 (revised): Cash flow statements

SSAP 25 (revised): Interim financial reporting

SSAP 34: Employee benefits

A summary of their major effect is as follows:

SSAP 1 (revised) prescribes the basis for the presentation of financial statements and sets out guidelines for their structure and minimum requirements for the content thereof. The main revision to this SSAP is to change the requirement from presenting a statement of recognised gains and losses to a statement of changes in equity. The condensed consolidated statement of changes in equity for the current interim period and the comparative figures have been presented in accordance with the revised SSAP.

SSAP 11 (revised) prescribes the basis of presentation of foreign currency transactions and financial statements. The principal impacts of this revised SSAP on the condensed consolidated financial statements is that the profit and loss account of subsidiaries and associates operating in overseas are translated at an average rate for the period on consolidation, rather than translated at the applicable rates of exchange ruling at the balance sheet date as was previously required. This is a change in accounting policy, however, the translation of the profit and loss of foreign subsidiaries in prior periods has not been restated as the effect of this change is not material to the current and prior periods.

SSAP 15 (revised) prescribes the provision of information about the historical changes in cash and cash equivalents by means of a cash flow statement which classifies cash flows during the period into operating, investing and financing activities. The condensed consolidated cash flow statement for the current interim period and the comparative figures have been presented in accordance with the revised SSAP.

SSAP 25 (revised) prescribes the presentation and disclosures following changes in SSAP 1 (revised) and SSAP 15 (revised). The condensed consolidated accounts for the current interim period and the comparative figures have been presented in accordance with the revised SSAP.

SSAP 34 prescribes the accounting treatment and disclosures for employee benefits. This SSAP has had no major impact on these condensed consolidated accounts.

2. Segment Information

The Group is principally engaged in trading of electronic components and computer products and accessories to customers in different geographical areas. Accordingly, the Directors have determined that there is only one business segment and the geographical segment is its primary reporting format.

An analysis of geographical segment is as follows:

	Hong	Six months ended 30 September 2002 (Unaudited) ong Asia				
	Kong HK\$'000	Pacific HK\$'000	Europe HK\$'000	America HK\$'000	Others HK\$'000	Total HK\$'000
Turnover * External sales	280,028	14,900	7,164	1,737	17,143	320,972
Operating results						
Operating profit	12,883	686	330	80	788	14,767
Share of loss of an associate Interest income Interest expense Taxation						(139) 47 (63) (2,883)
Profit before minority interests						11,729
		Six mo		30 Septemb	er 2001	
	Hong	Asia	•			
	Kong <i>HK</i> \$'000	Pacific HK\$'000	Europe HK\$'000	America HK\$'000	Others HK\$'000	Total HK\$'000
Turnover * External sales	120,426	8,749	8,995	3,231	3,647	145,048
Operating results						
Operating profit	4,650	338	347	125	141	5,601
Interest income Taxation						682 (1,137)
Profit before minority interests						5,146

^{*} Turnover by geographical location is determined on the basis of the destination of delivery of merchandise to customers.

3. Operating profit

Operating profit in the condensed consolidated profit and loss account was determined after charging and crediting the following:

	(Unaudited) Six months ended 30 September	
	2002 HK\$'000	2001 HK\$'000
	ΤΙΚΦ 000	πφ σσσ
After charging –		
Staff costs (including directors' emoluments)		
 wages and salaries 	15,124	11,093
 pension costs – defined contribution plans 	473	375
Provision for obsolete and slow-moving inventories	3,964	_
Provision for doubtful debts	7	_
Depreciation of fixed assets	638	287
Operating lease rentals of premises	3,666	2,070
Net exchange loss	_	52
Auditors' remuneration	300	300
After crediting –		
Gain on disposal of fixed assets	3	_
Net exchange gain	539	_

4. Taxation

The Company and its subsidiaries are subject to income taxes on an entity basis on income arising in or derived from the tax jurisdiction in which they operate.

The Company was incorporated under laws of Bermuda and, under current Bermuda Law, is not subject to tax on profit or on capital gains. The Company has obtained from the Minister of Finance of Bermuda for an assurance, under the Exempted Undertakings Tax Protection Act 1966 of Bermuda, that no such taxes shall be so payable until 28 March 2016.

Hong Kong profits tax has been provided at the rate of 16% (2001 – 16%) on the estimated assessable profit for the period. Taxation on overseas profits has been calculated on the estimated assessable profit for the period at the rates of taxation prevailing in the countries in which the Group operates.

Taxation in the unaudited condensed consolidated profit and loss account consists of:

	Six mo	(Unaudited) Six months ended 30 September	
	2002	2001	
	HK\$'000	HK\$'000	
Current taxation -			
Hong Kong profits tax	2,492	1,137	
Overseas tax	391		
	2,883	1,137	

5. Interim dividend

The Board of Directors has proposed an interim dividend of HK\$0.02 per ordinary share, totalling HK\$4,000,000 (2001: HK\$5,000,000) for the six months ended 30 September 2002 to shareholders whose names appear on the register of members of the Company on 20 December 2002. The share register of members of the Company will be closed from 19 December 2002 to 20 December 2002, both days inclusive. The dividend will be paid on 23 December 2002.

6. Earnings per share

The calculation of basic earnings per share for the six months ended 30 September 2002 is based on the consolidated profit attributable to shareholders of approximately HK\$10,971,000 (2001 – HK\$5,147,000) and on the weighted average number of approximately 200,000,000 shares (2001 – 190,984,000 shares) in issue during the period.

No diluted earnings per share is presented as there were no potential dilutive ordinary shares in issue during the six months ended 30 September 2001 and 2002.

7. Fixed assets

Movements of fixed asset for the six months ended 30 September 2002:

	(Unaudited) HK\$'000
Net book value at 1 April 2002	2,958
Additions	1,015
Disposals	(120)
Depreciation	(637)
Translation adjustment	51
Net book value at 30 September 2002	3,267

8. Accounts receivable

The Group normally grants to its customers credit periods for sales of goods ranging from 14 to 60 days. The ageing analysis of accounts receivable is stated as follows:

	As at 30 September 2002 (Unaudited) HK\$'000	As at 31 March 2002 (Audited) HK\$'000
0 to 60 days 61 to 120 days 121 to 180 days 181 to 365 days	72,994 6,526 286 1,749	30,839 3,407 1,390 1,053
Less: Provision for doubtful debts	81,555 (409) 81,146	36,689 (402) 36,287

9. Accounts payable

The ageing analysis of accounts payable is stated as follows:

		As at 30 September 2002	As at 31 March 2002
		(Unaudited)	(Audited)
		HK\$'000	HK\$'000
	0 to 60 days	38,385	18,830
	61 to 120 days	3,649	3,528
	121 to 180 days	659	3,426
	181 to 365 days	3,323	74
		46,016	25,858
10.	Share capital		
			thorised
		Number of	Nominal
		Shares	Value
		(Unaudited) '000	(Unaudited) HK\$'000
	At 1 April 2002 and 30 September 2002	2,000,000	200,000
		Issued a	and fully paid
		Number of	Nominal
		Shares	Value
		(Unaudited)	(Unaudited)
		'000	HK\$'000
	At 1 April 2002 and 30 September 2002	200,000	20,000

11. Operating lease commitments

As at 30 September 2002, the Group had operating lease commitments in respect of rented premises under various non-cancellable operating lease agreements extending to January 2006. The amounts of total commitments are analysed as follows:

	As at 30 September 2002 (Unaudited) HK\$'000	As at 31 March 2002 (Audited) HK\$'000
Amounts payable - within one year - more than one year but not exceeding	4,903	4,903
five years	7,787	10,238
	12,690	15,141

12. Related parties transactions

Parties are considered to be related if one party has the ability, directly or indirectly, to control the other party or exercise significant influence over the other party in making financial and operating decisions. Parties are also considered to be related if they are subject to common control or common significant influence.

Particulars of significant transactions between the Group and related parties are summarised below:

	(Unaudited) Six months ended 30 September	
	2002 HK\$'000	2001 HK\$'000
Management fee from Create Tech Software Systems Limited, an associate	69	-
Interest income received from Create Tech Software Systems Limited, an associate	6	-
Rentals paid/payable to: - M-Bar Limited (i) - Mr. Hung Kim Fung, Measure and Ms. Yeung Man Yi, Beryl	1,386 240	1,386 240

Note:

(i) M-Bar Limited is a wholly owned subsidiary of Mobicon Electronic Supplies Company Limited, a company beneficially owned by Mr. Hung Kim Fung, Measure (30%), Ms. Yeung Man Yi, Beryl (30%), Mr. Hung Ying Fung (20%) and Mr. Yeung Kwok Leung, Allix (20%), directors and substantial shareholders of the Company.

BUSINESS RESULTS

The Group's turnover for the six months ended 30 September 2002 was approximately HK\$321 million. This represents a strong increase of 121% compared with the corresponding period last year, and a slight improvement on the results for the last financial year. Net profit attributable to shareholders of the Company grew by 113% to approximately HK\$11 million, representing earnings per share of HK\$0.055.

A revived electrical products market, sustained development of the Group's computer business, and the success of its Satellite Development Strategy were all contributing factors to this rapid rise in turnover and profit. Nevertheless, despite growth in the sales of computer products and memory modules, the lower profit margins that prevail in this sector in comparison to the Group's core electronics components business, meant the Group's overall gross profit margin fell slightly to 13%. Even so, as a result of the substantial increase in turnover, overall gross profit rose by 74% to HK\$43 million compared with the same period last year.

BUSINESS REVIEW

In the period under review, the Group engaged in the procurement and distribution of electronics parts and equipment, and computer components, and gained favourable results from the development of the Satellite Development Strategy. The Group did not have material acquisitions and disposal of subsidiaries and associates during the six months ended 30 September 2002.

The Group has three main brands: Mobicon Electronic Components (IC Master IC Master), IC Master

A) Mobicon Electronic Components MOBICON

The four Mobicon Electronic Components subsidiaries of the Group engage mainly in distributing electronic parts and components in different markets.

DV Power Limited ("DV Power")

DV Power targets the power source and electrical appliances market by distributing electronic parts supplied by major brands, including Cheng Home, TSC and Solteam. These are highly specialized products targeting niche market, which makes DV Power confident in their excellent prospects. It intends to become a leading supplier in this industry.

MCU Power Limited ("MCU Power")

MCU Power mainly provides Micro Control Unit (MCU) solutions to the intelligent electrical appliances and toys market, focusing on the development of electronic consumer products and intelligent toys activated by 8-bit MCUs. MCU Power is also dedicated to offering product application solutions to clients. The major brands distributed by MCU Power are currently Winbond, MDT, Utron and Silan.

Milliard Devices Limited ("Millard")

Milliard markets passive components for consumer electronic products and offers related one-stop-services. Major brands it distributes include Thermometric, Promax Johnton, Partsnic (formerly called Daewoo), Chi Lick Schurter, Pilkor, etc. To better serve its global client base, Milliard intends to start offering real-time on-line sales services within the next three years.

Arkia Advance Limited ("Arkia")

Arkia supplies electronics parts and components to the telecommunications market in Mainland China. Major brands it distributes are AMS, UTC, SLS, SIWARD, FUDAN, etc. Following China's accession to the World Trade Organisation ("WTO"), market demand for telecommunication systems has increased steadily and the Group will take advantage of this opportunity to promote telephone single chip integrated circuits ("ICs"), energy-saving ICs and musical ICs for mobile telephones.

B) IC Master IC MASTER SHOP

The Group has distribution centres for retailing of electronics products and components under the brand name "IC Master" IC through the following subsidiaries in Hong Kong, South Africa, Malaysia and Singapore respectively. The Group has also entered into strategic alliances with established local electronics suppliers in other markets to realize its aim to provide a full range of

services to local customers. This enables the Group to achieve its goal in serving the local communities.

Hong Kong - IC Master Shop

In order to more cost-effectively utilize its resources, IC Master Shop merged its two retail stores in Tong Choi Street, Kowloon into one outlet, and moved the entire sales team to its office and warehouse at San Po Kong, Kowloon in August 2002. At the same time, it extended the scope of its service range to offer customers more professional and personal service. Several higher-level certificate/degree holders joined the equipment products sales team, enabling it to conduct on-site equipment demonstrations and facilitating the provision of professional advice to individual clients.

South Africa – Mobicon-Mantech Holdings Ltd ("Mobicon-Mantech")

To avoid overlapping of resources and to increase the South African operation's profit contribution, the Group has consolidated its operations by closing its office at Midrand, South Africa during the period under review; reallocating its business to the three other branches in Johannesburg, Durban and Cape Town, South Africa. Mobicon-Mantech plans to increase its share of the local market by extending its electronic equipment sales and distribution network from original electronics parts market.

Malaysia - Mobicon-Remote Electronic Sdn Bhd ("Mobicon-Remote")

With the Malaysian government's strong support for the development of small and medium-size enterprises (SME), Mobicon-Remote plans to extend its sales to the SME sector. In addition, it intends to diversify its service range by extending its electronic parts retail services to the electronic equipment business. Moreover, Mobicon-Remote has entered into negotiations with a growing number of local enterprises, with a view to enlarging its distribution network and strengthening its market position.

Singapore – Mobicon-Remote Electronic Pte Ltd ("Mobicon-Remote Electronic") This is the only foreign investment wholly owned by the Group. At this stage, the Group's focus is on analyzing and studying the market in order to better understand its needs, and to establish a strong foundation for future development when the economic environment improves. The intention is to establish Mobicon-Remote Electronic as the headquarters for Southeast Asia, managing the daily business operations of all subsidiary companies within the region.

C) A Plus A

There are five subsidiaries of the Group engaged in A Plus A products. Each provides one-stop computer services to meet different customer needs.

A Power Limited ("A Power")

A Power is a computer repair and maintenance agency, mainly specializing in the design and distribution of Uninterruptible Power Supply (UPS) and rack-mounted solutions for computer rooms. The major brands it distributes include Liberts UPS products and ServGate firewall. In November 2002, A Power signed an agreement with Emerson, making it the first UPS product repair and maintenance centre in Hong Kong accredited by this famous US company. A Power's target

customers are government departments, hotels, SMEs, and multinational enterprises in Hong Kong, Macau and the South China region.

In view of the uncertainties of the global economic climate and the lower-thanaverage profit margins currently prevailing in the industry, A Power will take the opportunity to continue building its customer base by offering professional computer repair and maintenance services at reasonable cost.

Create Tech Software Systems Limited ("Create Tech")

Create Tech focuses on medium-size and multinational enterprises in the Asia region. It engages in web-based enterprise resource planning (ERP) solutions, tailor-made software and distributed software packages. Create Tech plans to enter in the China market in a steady but progressive manner, as its business stabilizes and grows.

PC Master Limited ("PC Master")

PC Master operates a chain of trendy computer shops which specialize in Liquid Crystal Display ("LCD") monitors, portable PC, and equipment for wireless networks. Despite fierce market competition, PC Master plans to expand its number of outlets, so as to enhance operational efficiency.

A Plus 2 Computer Limited ("A Plus 2")

A Plus 2 offers express comprehensive purchasing services to computer retailers, including storage, transportation and maintenance. A Plus 2 has formed strategic partnerships with several multinational brands, including Microsoft, IBM, Compaq etc.

PROSPECTS

The Group is confident that there will be sustained growth in the electronics and computer market in the second half of the year. Following a sharp decrease in the prices of electronic components, the prices of electronic products have also dropped, and this should stimulate retail sales. Meanwhile, mobile phones with colour screens are the latest trend and this is creating new demand that should stimulate steady growth in the sales of related electronic parts and components. In the computer business, the popularity of LCD monitors and wireless on-line systems should arrest the decline in demand for computer products, thus stabilizing the market's development.

The Group's Satellite Development Strategy is being steadily implemented and has started to gain favourable results. Meanwhile, the Group has further developed its investments on the Mainland, where the number of equipment distributors shall increase from 300 at present to about 1,000 within two years. This will help building the Group's profile as a regional distributor of electronic equipment in the South China region.

Moreover, the Satellite Development Strategy will hasten the Group's development in both Hong Kong and overseas markets. The Group's enlarged product line and services are attracting the attention of a growing number of enterprises many of which are eager to work closely with it. In the last six months, for example, the Group has signed distribution contracts with more than 10 brands, creating higher quality and more diversified product choices for customers.

Cooperation between the Group's subsidiaries in the past six months have created a synergistic effect. Their diversified production lines and all-round service scope are major selling points for customers, especially as purchasing patterns change from diversified to integrated purchasing. Meanwhile, the Group also benefits from the more competitive pricing that is possible with a larger client base, together with the larger sizes of orders, all of which help lowering the costs and increasing the profitability.

In the future, the Group will be more discriminating in selecting business partners, to enable it to provide more comprehensive one-stop service. Moreover, it should continue to benefit from the success of the Satellite Development Strategy, which will make it stand out from the competition in the electronics market, and increase profits.

LIQUIDITY AND FINANCIAL RESOURCES

The Group's financial foundation is strong, and it will progressively allocate resources for several high-potential projects. As at 30 September 2002, the Group's net cash balance and total assets amounted to HK\$8 million and HK\$186 million respectively. Net assets per share amounted to HK\$0.571. Meanwhile, dividends and earnings per share are HK\$0.02 and HK\$0.055 respectively.

As at 30 September 2002, the Group incured HK\$14 million bank loans from its bankers to finance its expansion and the future development plans of its subsidiaries. The loans are with a maturity term of one month and can be rolled over afterwards at the discretion of the Group. The gearing ratio (defined as a percentage of total borrowings over total assets less current liabilities) as at 30 September 2002 is 0.12.

The Directors believe that the Group's existing financial resources are sufficient to fulfil its commitments and current working capital requirements.

CHARGES ON ASSETS

The Group did not have any charge on their assets as at 30 September 2002.

CONTINGENT LIABILITIES

The Group had no contingent liabilities as at 30 September 2002.

SHARE OPTION SCHEME

On 18 April 2001, the Company approved a share option scheme under which the Company's Directors may, at its discretion, invite any employees of the Company or any of its subsidiaries, including any executive directors, to take up options to subscribe for shares in the Company. The maximum number of shares in respect of which options may be granted under the share option scheme may not exceed 10% of the issued share capital of the Company. The subscription price will be determined by the Company's Board of Directors and will be the highest of (i) the nominal value of the shares, (ii) the quoted closing prices of the Company's shares on the trade day immediately preceding the date of offer of the options, and (iii) the average of the quoted closing price of the Company's shares on the five trading days immediately preceding the date of offer of the options. The scheme became effective upon the listing of the Company's shares on 7 May 2001. No options have been granted up to 30 September 2002.

DIRECTORS' INTERESTS IN SHARES

As at 30 September 2002, the Directors had the following interests in the shares of the Company and its subsidiaries within the meaning of the Securities (Disclosure of Interests) Ordinance ("SDI Ordinance"), as recorded in the Register of Directors' Interests required to be kept by the Company pursuant to Section 29 of the SDI Ordinance:

(i) The Company

Director	Corporate interest	Personal interest	Family interests	Total interest	Percentage of share outstanding
Mr. Hung Kim Fung, Measure	-	-	90,000,000 (Note 1)	90,000,000	45%
Ms. Yeung Man Yi, Beryl	-	-	90,000,000 (Note 1)	90,000,000	45%
Mr. Hung Ying Fung	-	30,000,000	-	30,000,000	15%
Mr. Yeung Kwok Leung, Allix	-	-	30,000,000 (Note 2)	30,000,000	15%

Notes:

- These shares are held by M2B Holding Limited, a wholly-owned subsidiary of Action 2 Limited which, in turn, is wholly and beneficially owned by Mr. Hung Kim Fung, Measure and Ms. Yeung Man Yi, Beryl. Action 2 Limited is the trustee of Beryl Unit Trust set up by its shareholders. The assets of Beryl Unit Trust include the entire issued share capital of M2B Holding Limited, which are ultimately held by Trident Trust Company (Cayman) Limited as trustee for the benefit and upon trust for the Measure & Beryl Trust, which is a discretionary trust.
- 2. These shares are held by Bestmark Management Limited, a wholly-owned subsidiary of Holford Group Corporation which, in turn, is wholly and beneficially owned by Mr. Yeung Kwok Leung, Allix and his spouse, Ms. Wan Lam Keng. Holford Group Corporation is the trustee of A&W Unit Trust set up by its shareholders. The assets of A&W Unit Trust include the entire issued share capital of Bestmark Management Limited, which are ultimately held by Trident Trust Company (Cayman) Limited as trustee for the benefit and upon trust for the Trinity Trust, which is a discretionary trust.

(ii) Subsidiary - A Plus Electronic Company Limited ("A Plus")

Each of Mr. Hung Kim Fung, Measure, Ms. Yeung Man Yi, Beryl, Mr. Hung Ying Fung and Mr. Yeung Kwok Leung, Allix have beneficial interests in their personal capacity in the following number of non-voting deferred shares in A Plus:

Name	Number of non-voting deferred shares
Mr. Hung Kim Fung, Measure	300,000 shares of HK\$1.00 each
Ms. Yeung Man Yi, Beryl	300,000 shares of HK\$1.00 each
Mr. Hung Ying Fung	200,000 shares of HK\$1.00 each
Mr. Yeung Kwok Leung, Allix	200,000 shares of HK\$1.00 each

Save as disclosed above, the Company had no notice of any interests required to be recorded under Section 29 of the SDI Ordinance.

SUBSTANTIAL SHAREHOLDERS

As at 30 September 2002, according to the register of substantial shareholders maintained under Section 16(1) of the SDI Ordinance, those shareholders having an interest of 10% or more of the issued share capital of the Company are as follows:

Name	Number of Shares	Approximate percentage of issued shares
M2B Holding Limited	90,000,000	45%
Mr. Hung Ying Fung	30,000,000	15%
Bestmark Management Limited	30,000,000	15%

Save as disclosed above, the Company had no notice of any interests to be recorded under Section 16(1) of the SDI Ordinance.

EMPLOYEES

As at 30 September 2002, the Group had approximately 258 full time employees whose remuneration are based on individual merits and years of experience.

EXPOSURE TO FLUCTUATION IN EXCHANGE RATES AND RELATED HEDGES

The Group's borrowings are primarily denominated in Hong Kong dollars. The Group has no significant exposure to foreign exchange fluctuation and there is seldom any need to make use of financial instruments for hedging purposes.

PURCHASE, SALE OR REDEMPTION OF SHARES

Neither the Company nor any of its subsidiaries purchased, sold or redeemed any of the Company's listed shares during the six months ended 30 September 2002.

CODE OF BEST PRACTICE

None of the directors of the Company is aware of any information which would indicate that the Group is not, or was not, in compliance with the Code of Best Practice as set out in Appendix 14 to the Listing Rules of The Stock Exchange of Hong Kong Limited at any time during the six months ended 30 September 2002, except that the non-executive directors are not appointed for specific terms. However, the non-executive directors are subject to retirement by rotation and re-election at annual general meeting in accordance with the Company's Bye-laws.

AUDIT COMMITTEE

The Audit Committee has reviewed with management the accounting principles and practices adopted by the Group and discussed internal controls and financial reporting matters including a review of the unaudited condensed accounts for the six months ended 30 September 2002 with the directors.

By Order of the Board
Hung Kim Fung, Measure
Chairman

Hong Kong, 3 December 2002